

ITEM NO.	FILE NAME	DESCRIPTION	STD/ QTY.
1	Axle, Dexter	7000#, 22.5 UP, 93HF, 78AB	2
11	BGL Cabinet, Base -		1
12	BGL Cabinet, Overhead -		1
13	Bar Lock -		2
14	Battery Box		1
15	Battery Tray	Single Battery Tray	1
16	Battery Vent		1
17	Bumpers	1"	1
18	Caster Wheel		2
21	Coupler, GN	5575	1
22	Cover, Spring Assist		1
23	D-Ring	5,000	8
24	Door, Entrance	48" x 76" RHS	1
25	LICENSE PLATE BRACKET		1
26	Landing Gear GN		2
28	Light	18" 12v LED	11
29	Light, License Plate		1
30	Load Center	30 Amp L/C - 60 Amp Conv	1
31	Loading Light - LED	13.7" 12V Loading Light	2
32	Motorbase Plug	30 Amp	1
33	Outlet	120V 20 Amp	4
34	Ramp Extension	16" Transition Flap	1
37	Slide Out Step	48" Wide	1
38	Spare Tire Assembly		1
39	Switch	12v Cutoff	1
40	Switch	3 - 12V Switches	1
41	Switch	Roof Vent	1
42	Tail Light	Slimline	2
43	Tire	ST235/85R16	4
44 T:\SolidWorks (Vent, Roof -	Manual	1

PROPRIETARY AND CONFIDENTIAL

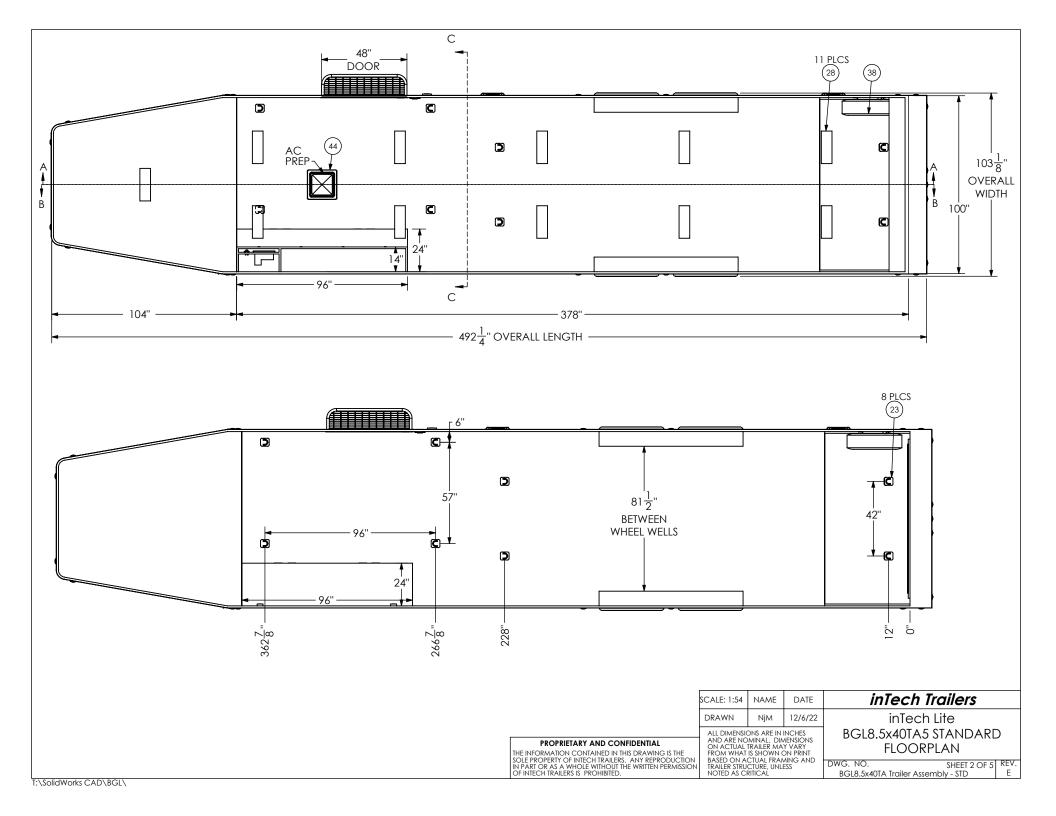
THE INFORMATION CONTAINED IN THIS DRAWING IS THE
SOLE PROPERTY OF INTECH TRAILERS. ANY REPRODUCTION
IN PART OR AS A WHOLE WITHOUT THE WRITTEN PERMISSION
OF INTECH TRAILERS IS PROHIBITED.

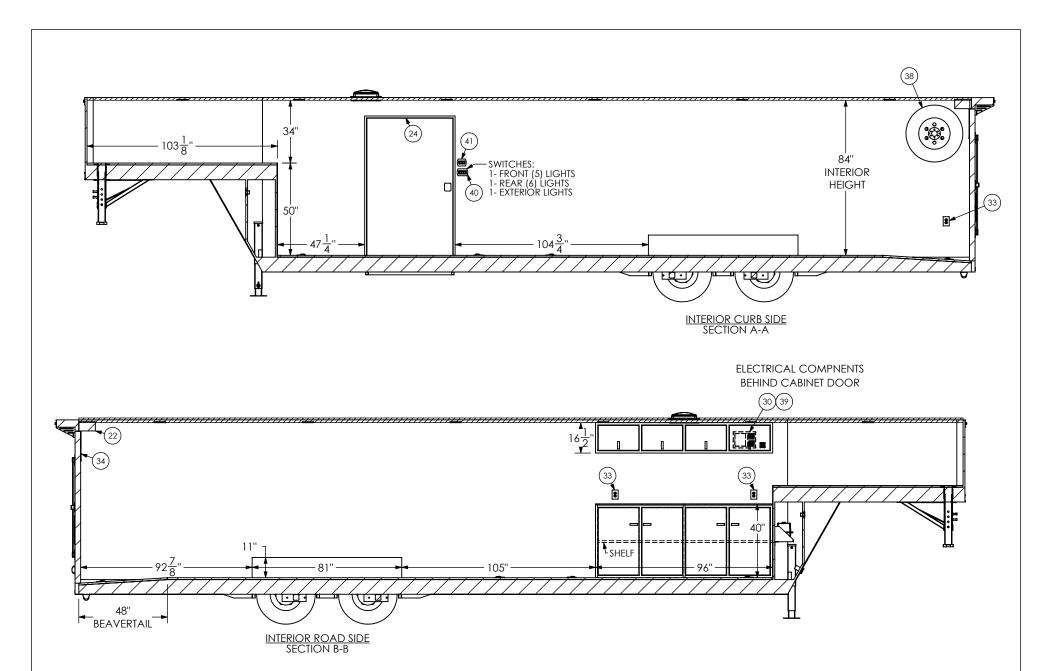
NOTED AS CRITICAL

	SCALE: 1:65	NAME	DATE	inTech Trailers
	DRAWN	NjM	12/6/22	inTech Lite
_	ALL DIMENSION AND ARE NO ON ACTUAL FROM WHAT	MINAL. DIN TRAILER MA IS SHOWN (MENSIONS Y VARY ON PRINT	BGL8.5x40TA5 STANDARD BOM

BGL8.5x40TA Trailer Assembly - STD REV. E DWG. NO.

T:\SolidWorks CAD\BGL\



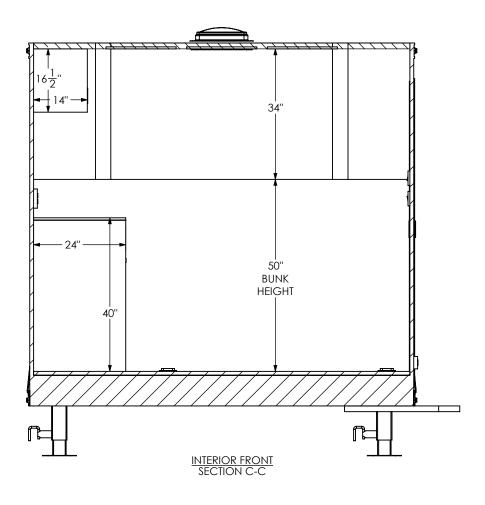


	P	R	(Эŀ	, 6	l	E	A	١R	Y	'	A	N	ID	(3	0	N	IF	1	D	EI	V	T	IA	۱I	

THE INFORMATION CONTAINED IN THIS DRAWING IS THE SOLE PROPERTY OF INTECH TRAILERS. ANY REPRODUCTION IN PART OR AS A WHOLE WITHOUT THE WRITTEN PERMISSION OF INTECH TRAILERS IS PROHIBITED.

inTech Trailers	DATE	NAME	SCALE: 1:52					
inTech Lite	DRAWN NjM 12/6/22							
BGL8.5x40TA5 STANDARE INTERIOR SIDES	ALL DIMENSIONS ARE IN INCHES AND ARE NOMINAL. DIMENSIONS ON ACTUAL TRAILER MAY YARY FROM WHAT IS SHOWN ON PRINT BASED ON ACTUAL FRAMING AND							
DWG. NO. SHEET 3 OF 5 BGL8.5x40TA Trailer Assembly - STD		CTURE, UNLI	TRAILER STRU NOTED AS CI					

DWG. NO. SHEET 3 OF 5 REV. BGL8.5x40TA Trailer Assembly - STD



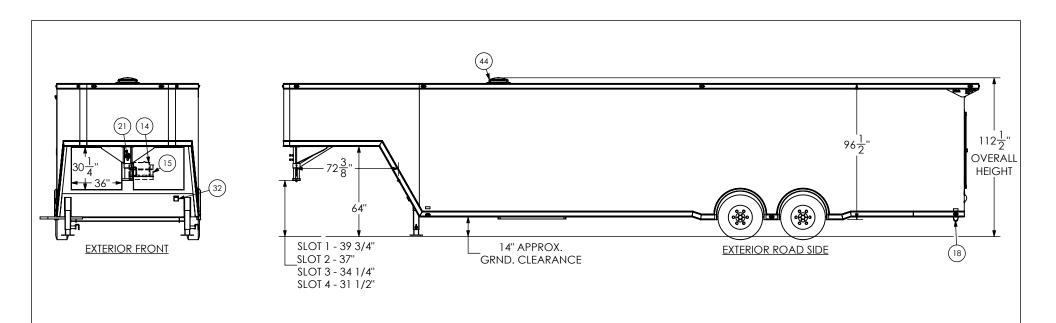
F	P	(D	PI	R١	E	ſΑ	١R	1	1	A	Ν	10)	С	C	10	۱ŀ	-	D	EI	N	T	IA	١L	

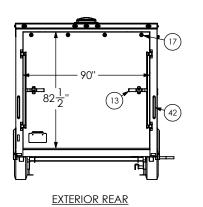
THE INFORMATION CONTAINED IN THIS DRAWING IS THE SOLE PROPERTY OF INTECH TRAILERS. ANY REPRODUCTION IN PART OR AS A WHOLE WITHOUT THE WRITTEN PERMISSION OF INTECH TRAILERS IS PROHIBITED.

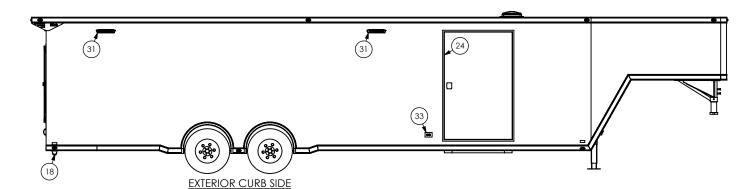
inTech Trailers SCALE: 1:25 NAME DATE inTech Lite 12/6/22 DRAWN ALL DIMENSIONS ARE IN INCHES AND ARE NOMINAL. DIMENSIONS ON ACTUAL TRAILER MAY VARY FROM WHAT IS SHOWN ON PRINT BASED ON ACTUAL FRAMING AND TRAILER STRUCTURE. UNLESS NOTED AS CRITICAL BGL8.5x40TA5 STANDARD INTERIOR FRONT

DWG. NO.

WG. NO. SHEET 4 OF 5 REV.
BGL8.5x40TA Trailer Assembly - STD E







PROPRIETARY AND CONFIDENTIAL

THE INFORMATION CONTAINED IN THIS DRAWING IS THE SOLE PROPERTY OF INTECH TRAILERS. ANY REPRODUCTION IN PART OR AS A WHOLE WITHOUT THE WRITTEN PERMISSION OF INTECH TRAILERS IS PROHIBITED.

	SCALE: 1:68	NAME	DATE	inTech Trailers									
	DRAWN	NjM	12/6/22	inTech Lite									
_	ALL DIMENSION AND ARE NO ON ACTUAL FROM WHAT	MINAL. DIN TRAILER MA IS SHOWN (MENSIONS Y VARY ON PRINT	BGL8.5x40TA5 STANDARE EXTERIOR									
N	BASED ON A TRAILER STRU NOTED AS CI	CTURE, UNL		DWG. NO. SHEET 5 OF 5 RE BGL8.5x40TA Trailer Assembly - STD									